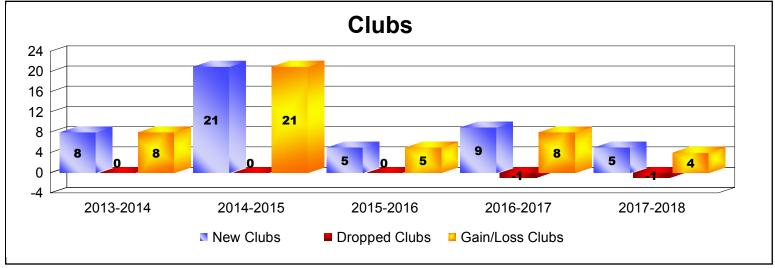
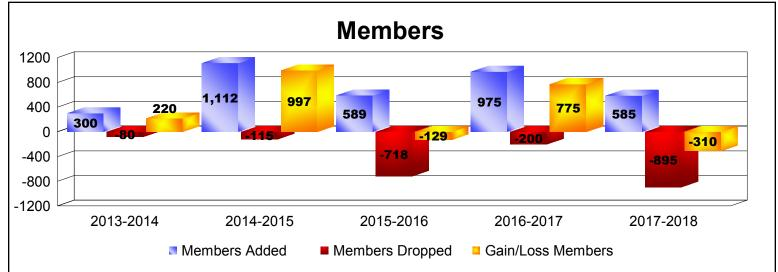
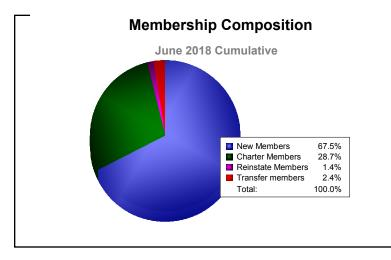
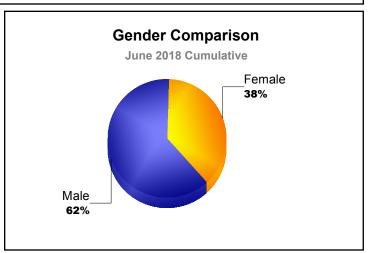
District 388 As of June 2018 Cumulative

Year	New Clubs	Dropped Clubs	Gain/ Loss Clubs	New Members	Charter Members	Reinstate Members	Transfer Members	Total Member Added	Total Members Dropped	Gain/ Loss Members
2013-2014	8	0	8	100	197	2	1	300	-80	220
2014-2015	21	0	21	399	705	5	3	1112	-115	997
2015-2016	5	0	5	400	163	11	15	589	-718	-129
2016-2017	9	-1	8	593	373	5	4	975	-200	775
2017-2018	5	-1	4	395	168	8	14	585	-895	-310
Average	10	0	9	377	321	6	7	712	-402	311





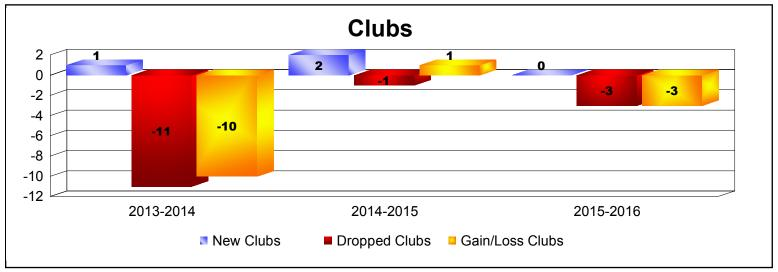


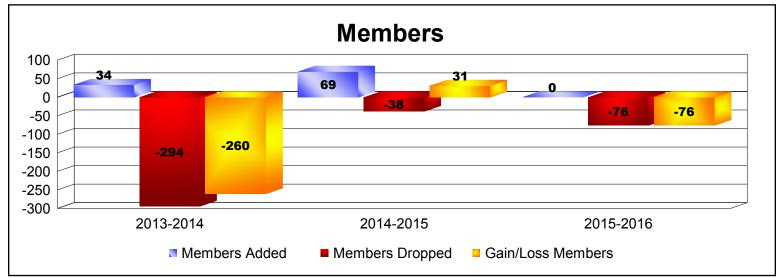


MBR0065 Page 1 of 2 8/27/2018 9:24:44AM

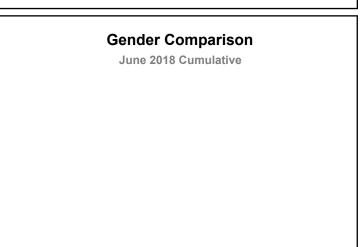
District 388 As of June 2018 Cumulative

Year	New Clubs	Dropped Clubs	Gain/ Loss Clubs	New Members	Charter Members	Reinstate Members	Transfer Members	Total Member Added	Total Members Dropped	Gain/ Loss Members
2013-2014	1	-11	-10	14	20	0	0	34	-294	-260
2014-2015	2	-1	1	19	50	0	0	69	-38	31
2015-2016	0	-3	-3	0	0	0	0	0	-76	-76
Average	1	-5	-4	11	23	0	0	34	-136	-102









MBR0065 Page 2 of 2 8/27/2018 9:24:44AM